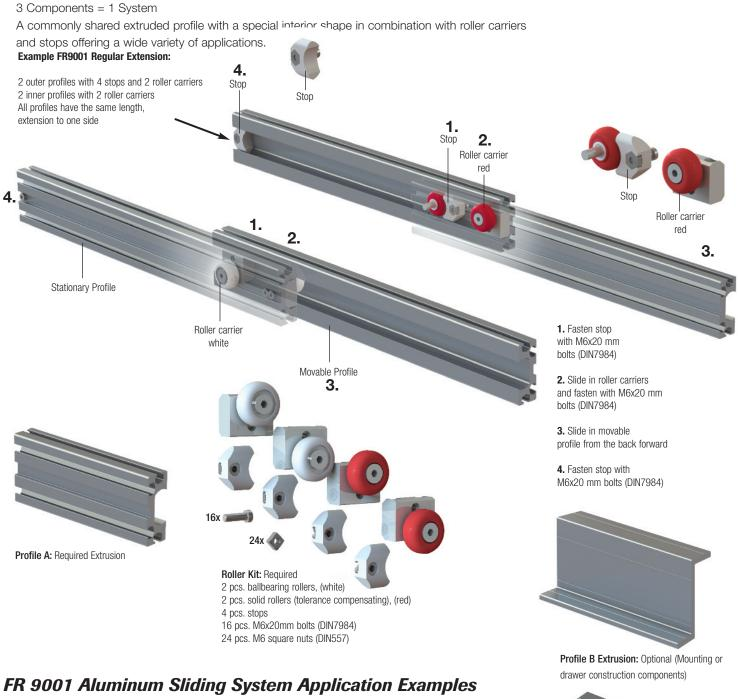
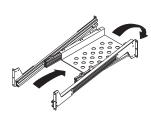
Mounting Instructions and Recommendations

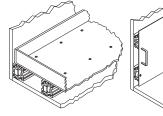
FR 9001 Aluminum Sliding System



(US-Patent No. 6,039,421)

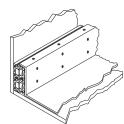


Tilt-down application with custom made brackets



Horizontal application underneath tray





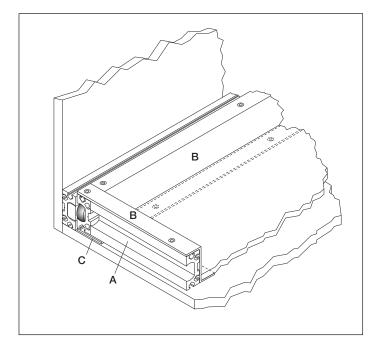
Double stacked application on the side of tray

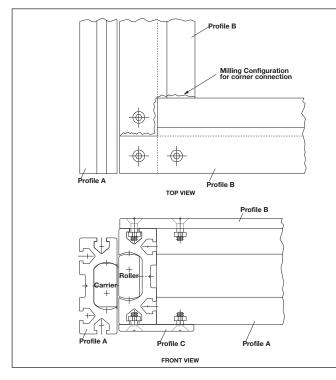


Profile C Extrusion: Optional (Mounting or drawer construction components)



FR 9001 Aluminum Sliding System

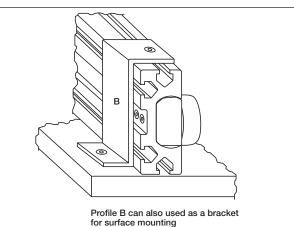


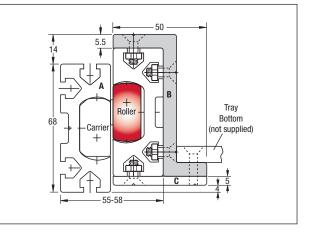


Features:

- Modular Sliding System comprised of 3 Aluminum components for a wide variety of applications
- 200kg (450lbs.) weight capacity for a 4ft. long pull-out Regular Extension is approximately 70% of the length of the profile
- The special interior shape of the profile compensates for installation inaccuracies in width, height and angular direction
- The extruded profile is available up to 6400mm (21ft.)
- Simple and secure fastening of the profiles by means of the T-slots and M6 bolts
- Simple and secure fastening of the roller carriers and stops with M6 bolts







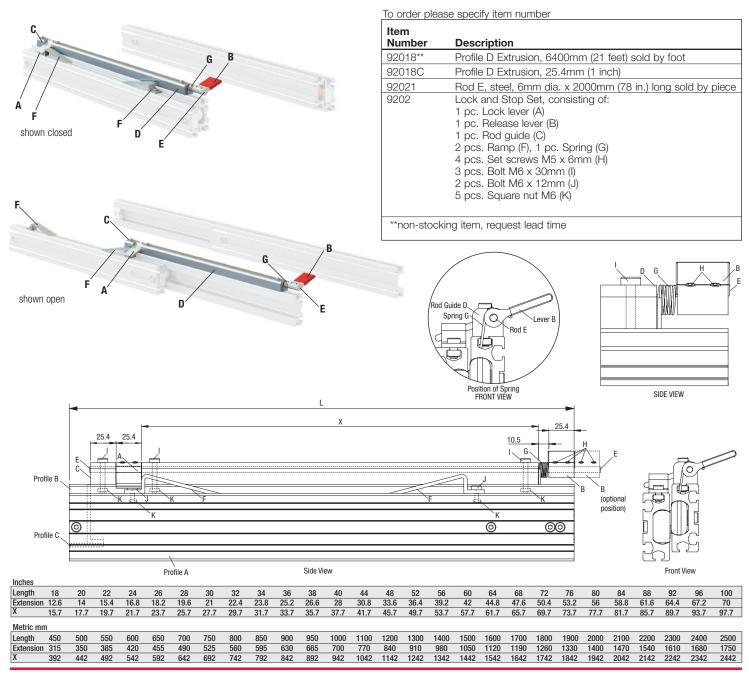
To order please specify item number

ltem Number	Description	(Sold by foot)										
92014	Profile A Extrusion, 6400mm	(21ft.)										
92015	Profile B Extrusion, 6400mm	(21ft.)										
92016	Profile C Extrusion, 6400mm	(21ft.)										
9200	Roller Set, consisting of:											
	2 pcs. solid rollers (tolerance compensating), (red)											
	2 pcs. ballbearing rollers, (white)											
	4 pcs. stops											
	16 pcs. M6x20mm bolts (DIN7984)											
	24 pcs. M6 square nuts (DIN557))										

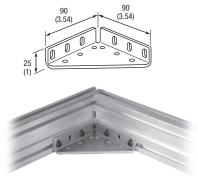
- A recess for a M6 (DIN7984) Allen head bolt with a centerline groove to accurately mark the position of the holes
- Only one version of stops
- Roller carrier equipped with two types of rollers:
 - Solid high-impact plastic roller with lateral play to overcome dimensional installation inaccuracies
 - Ballbearing roller with high-impact plastic running surface
- The system FR 9001 allows the fabricator to create any size pull-out from individual components



FR 9001 Aluminum Sliding System Lock and Stop Set



Universal Corner Bracket



Universal Corner Bracket shown with profile A



To order please specify item number

ltem Number	Description
92020	Universal Corner Bracket, aluminum, sold by piece



Universal Corner Bracket shown with profile A, B,and C

Mounting Instructions and Recommendations

FR9001 Aluminum Sliding System (4 T-Slots)

Roller set consists of (see illustration on page 2):

2 pieces Solid Rollers (red), tolerance compensating

2 pieces Ballbearing Rollers (white)

4 pieces Stops

16 pieces M6x20mm Socket Head Bolts

The roller carriers are marked with: **F** for **F**ront **B** for **B**ack

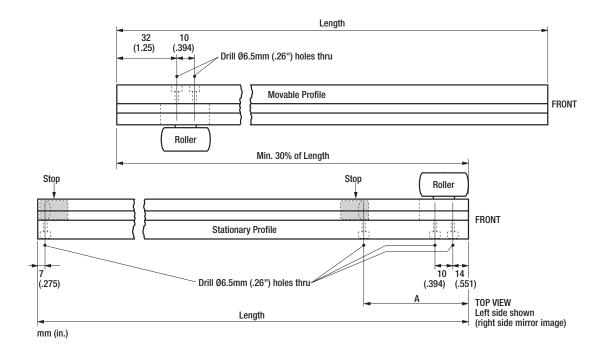
FR9001 (4 T-Slots)

For the **FR9001 (4 T-Slots) profile** this **has to be reversed** because the profile is a **symmetric shape**. This means that on the **stationary profile** the **B** roller and carrier are mounted on the **front** and on the **movable profile** and the **F** roller and carrier are mounted on the **back**.

In order to check if it is **correct** you must notice a **slight incline** of the movable profile from back to front. This compensates for the deflection under load.

Please note that in each set are **white** and **red** rollers. **You must use** the **same color** roller on each side. Never use a white and red roller on the same side.

Follow the included instructions to drill all holes for roller carriers and stops.



Inches																											
Length	18	20	22	24	26	28	30	32	34	36	38	40	44	48	52	56	60	64	68	72	76	80	84	88	92	96	100
Extension	12.6	14	15.4	16.8	18.2	19.6	21	22.4	23.8	25.2	26.6	28	30.8	33.6	36.4	39.2	42	44.8	47.6	50.4	53.2	56	58.8	61.6	64.4	67.2	70
A	2.7	3.3	3.9	4.5	5.1	5.7	6.3	6.9	7.5	8.1	8.7	9.3	10.5	11.7	12.9	14.1	15.3	16.5	17.7	18.9	20.1	21.3	22.5	23.7	24.9	26.1	27.3
Metric mm	Metric mm																										
Length	450	500	550	600	650	700	750	800	850	900	950	1000	1100	1200	1300	1400	1500	1600	1700	1800	1900	2000	2100	2200	2300	2400	2500
Extension	315	350	385	420	455	490	525	560	595	630	665	700	770	840	910	980	1050	1120	1190	1260	1330	1400	1470	1540	1610	1680	1750
Α	66	81	96	111	126	141	156	171	186	201	216	321	261	291	321	351	381	411	441	471	501	531	561	591	621	651	681

